

Authentecheck™ INTEGRATION GUIDE

May 2024 VERSION 4.3 (Plaid)

Table of Contents

| Payment Acceptance Flow | 4 |
|---------------------------------------|----|
| User Interface Module | 5 |
| Initiating the Secure Payment Session | |
| Repeat User Flow | 7 |
| Decline Reasons | |
| Postback Data | 10 |
| Example Postback Data | 10 |
| Redirect URLs | 12 |
| Webhooks | 13 |
| Post-Processing Tools | 14 |
| Example Responses | 15 |
| Processing Cutoff Times | 18 |

Version History:

3.2: 01/03/2023 1) Changed order of "Basic HTML Sample Code for Consumer Interface" and "Table 1: Initiate Authentecheck UI module" 3.3: 02/24/2023 1) Removed iFrame requirement 2) Added repeat user flow. 4.0: 04/09/2023 1) Report the masked actual account number in the authdata JSON block in the merchant postback (display acct field within authdata) 2) Added option for user identity pull (*identity* field) 4.1: 04/26/2023 1) Updated responses in curr_bill_status within Status API Call. 2) Edit to repeat user flow (bypass Plaid) 3) Edit to repeat user flow (bypass Plaid) – designate same-day transactions 4) Added processing cutoff times. 4.2: 09/12/2023 1) Added field balance_refresh for Repeat User Flow. This option will force a balance refresh from Plaid if the default balance refresh time hasn't expired yet 4.3: 05/30/2024 1) • Added additional parameters to Webhook event responses – R Code in return desc, orderinfo (merordernumber) in origination and return event.

.

Authent*e***check**[™] **Integration Guide**


AuthentecheckTM is an alternate way of accepting ACH payments online where users enter their personal banking login credentials in order to capture their routing and account numbers, which we pull directly from the financial institution's site, along with other data, such as the current and/or available balance, transaction history, and contact information.

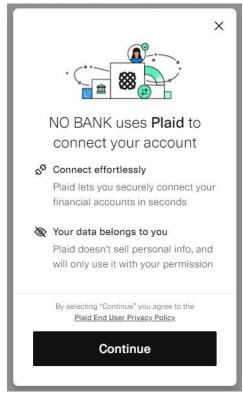
Payment Acceptance Flow

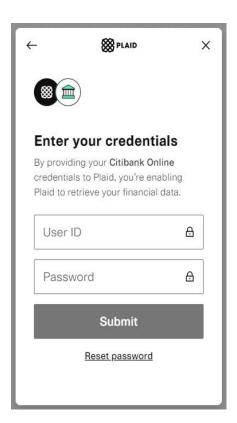
| STAGES | PROCESS | DESCRIPTION |
|--------|--|--|
| 1 | User Checkout | The user is on the merchant's website and selects to Pay by Online Bank Transfer. The transaction request redirects the user to Authentecheck. |
| 2 | Module Load | The transaction request is validated to generate the Authentecheck $^{\rm TM}$ UI Module, where the online banking widget loads. |
| 3 | Account Verification | The user selects their financial institution, authenticates their identity, and selects an account. This initiates an online banking session via API. |
| 4 | Dataset Validation | The account information in the dataset retrieved from the user's financial institution is validated against Authentecheck TM processing rules. |
| 5 | Transaction Processing The transaction request is submitted for processing and validated aga merchant- specific processing rules. The transaction request is accepted declined. | |
| 6A | Transaction Accepted | The Authentecheck™ UI Module is redirected to the "Accepted" page. A payload with transaction processing details is separately delivered to the merchant's configured postback URL. |
| 6B | Transaction Declined | The Authentecheck TM UI Module is redirected to the "Declined" page. Transaction processing details are appended to the redirect URL. No further information is provided. |

User Interface Module

The Authentecheck™ user interface module will automatically load after the user is redirected from the merchant's checkout page. Using an iframe to embed the module within the merchant checkout page is highly discouraged.







Initiating the Secure Payment Session

To prevent user manipulation of data in the source URL, the following parameters will be used to create the secure session ID that will be presented to the consumer during the purchase.

Request Method: POST

URL Endpoint: https://join.actumprocessing.com/Signup/SignupInit.cgi

| Table 1: Initiate Authentecheck Module | | | |
|--|-------------|-----------------|--|
| FIELD NAME | REQUIREMENT | TYPE | DESCRIPTION |
| merchantdata | optional | VARCHAR2(512) | Internal unique identifier. This data will be sent back in the "redirect" URL string and in the "postback" data. |
| ps1_init1 | required | XX.XX ex. 29.99 | Initial amount of the transaction. |
| ps1_desc | required | VARCHAR2(50) | Item description |
| firstname | required | VARCHAR2(30) | First name of consumer |
| lastname | required | VARCHAR2(30) | Last name of consumer |
| custemail | optional | VARCHAR2(50) | Consumer email |

¹ For recurring credit transactions, enter a negative value in ps1_init and/or ps1_recur – e.g. -9.95

| ps1_cycle | required | NUMBER | Billing Cycle: -1= One-Time 1= Weekly 2= Monthly 3= Bi-Monthly 4=Quarterly 5= Semi-Annually 6= Annually 7= Bi-Weekly |
|---------------------------|--------------------------------|--|--|
| ps1_recur | optional | XX.XX ex. 29.99 | Number of days until recur begins. - Defaults to 0.00 if ps1_cycle is null or is equal to -1. - Defaults to ps1_init if ps1_cycle > 0 - Same format requirements as ps1_init apply. |
| ps1_days | optional | NUMBER | Defaults to ps1_cycle if no value is provided. If provided, the number must be an integer. |
| ps1_maxnb | optional | Maximum Number of Billings: NUMBER -1 = Perpetual Billing n = Positive integer number (ps1_maxnb=2) | |
| redirect_accept | optional | Full path URL The URL location you want to redirect the customer upon an accepted transaction | |
| redirect_decline | optional | Full path URL | The URL location you want to redirect the customer upon a declined transaction |
| authdata ² | dependent on merchant setup | NUMBER | "authdata=1" is needed to receive the full consumer details of the session |
| meruser | required | VARCHAR2(16) | Merchant's Actum Portal username |
| merpass | required | VARCHAR2(14) Merchant's Actum Portal password | |
| syspass | required | VARCHAR2(16) | Merchant's assigned system password |
| identity ³ | dependent on merchant setup | NUMBER | "identity=1" is required for Plaid consumer identity pull requests on a per transaction level. The data retrieved may include the account owner's names, physical addresses, emails, and phone data. Please note that if a merchant provides this data in the query string, the merchant submitted email and address will take precedence over the data Plaid sends. |
| verifiedcons ⁴ | dependent on merchant setup | NUMBER | "verifiedcons=1" is required if the merchant wants to inform us that the consumer has positive history with them. This lets us know to treat the consumer as if they had positive history in our system. |

² Receiving "authdata" is not a default setting and will need to be set by a member of Actum Merchant Support.

³ Receiving "identity" data is not a default setting and will need to be set by a member of Actum Merchant Support.

⁴ The "verifiedcons" flag is not a default setting and will need to be set by a member of Actum Merchant Support.

Example POST Request to https://join.actumprocessing.com/Signup/SignupInit.cgi

chk:actum:yoursubid&custemail=johnd002@actumprocessing.com&ps1_init=15.00&ps1_desc =10+tokens &redirect_accept=https%3A%2F%2Fjoin.actumprocessing.com%2Fcgi-bin%2Fechoback.cgi%3Fresult=Accept&redirect_decline=https%3A%2F%2Fjoin.actumprocessing.com%2Fcgi-bin%2Fechoback.cgi%3Fresult=Decline&meruser=XXXXXX&merpass=YYYYYY&syspass=ZZZZZ

The **Signuplnit** action will create the session, save the request data, and return to you a single plain-text key=value pair. If the session creation was successful, you'll get a response that looks like this:

url=https://join.actumprocessing.com/Signup/signupLoad.cgi;jsessionid=6DE977D83938CABA83E8098D70027 F82

Upon a successful session creation, you would put the given URL in your web page that you present to the consumer. Note that you must use the semicolon, not a question mark, between the base URL and the jsessionid key.

If the session creation was unsuccessful, you'll get a response that looks like this:

error=Error Message

Repeat User Flow

For repeat users that have already linked their bank account through Plaid, merchants can bypass Authent echeck™ by submitting the "consumer_code" which is the unique identifier for the consumer. The "consumer_code" is sent as one of the postback variables after the user completes the initial flow.

Request Method: POST

Endpoint: https://join.actumprocessing.com/cgi-bin/dbs/man_trans.cgi **Content Type:** application/x-www-form-urlencoded or multipart/form-data

| FIELD NAME | REQUIRED | ТҮРЕ | DESCRIPTION |
|------------|----------|--------------|---|
| parent_id | required | VARCHAR2(12) | Your ParentID assigned by Actum |
| sub_id | required | VARCHAR2(12) | Your SubID assigned by Actum |
| pmt_type | required | | pmt_type=chk |
| order_id | required | NUMBER | The orderid of the consumer's initial transaction request |

| consumer_code | required | VARCHAR2(32) | The unique identifier for the consumer. Store this variable to initiate the Authentecheck™ user interface module for subsequent purchases. |
|--------------------------|-----------------------------|-----------------|--|
| initial_amount | required | XX.XX ex. 49.95 | Initial amount of the bill |
| billing_cycle | required | NUMBER | One-Time Billing = -1 |
| trans_modifier | dependent on merchant setup | | trans_modifier=S to designate a "same-day" transaction. If this value is not passed in, the transaction will be sent as "next-day". |
| balance_refresh optional | | NUMBER | balance_refresh=1 will force a balance refresh from Plaid if the default balance refresh time (12 hours) hasn't expired yet. |

Decline Reasons

Possible decline reason values can be sorted into one of two categories:

- Authentecheck-specific Decline Messages
- Legacy Decline Codes (Note: these are returned during the *Transaction Processing* stage.

It is possible to have more than one decline reason per transaction request, in which case they will be listed in comma-delimited format such as the examples below.

- No Routing Nbr, Can't Originate to AcctType CD
- Can't Originate to AcctType MONEY MARKET, Insufficient Funds

Authentecheck-Specific Decline Reasons

| MESSAGE | DESCRIPTION | STAGE |
|------------------|--|-------------|
| Flagged Identity | The digital fingerprint (sourced from the user's browser) matches that of a previously flagged user. | Module Load |
| Invalid Order | An order matching the order_id and consumer _code values in the request URL string does not exist. | Module Load |

| Incomplete Data | The dataset is missing at least one of the following fields: routing number, account number. | Dataset Validation |
|----------------------|---|------------------------|
| Invalid Account | At least one of the following fields has an invalid value: routing number, account number, account type. | Dataset Validation |
| Negative Database | The routing and account numbers match those of a previously originated ACH entry that was returned. Dataset Validatio | |
| Insufficient Funds | The account balance is less than the risk- calculated minimum required balance or a past entry that was originated to the account was returned R01 or R09. | Dataset Validation |
| After Cut-Off | The transaction request would have been processed in the next Same Day ACH Batch, but the Merchant is not configured for this service. Please contact the ACTUM Support Team. | Transaction Processing |

Legacy Decline Codes

| ERROR CODE | DESCRIPTION | | |
|------------|--|--|--|
| DAR104 | Account number length error (greater than 17 digits) | | |
| DAR105 | Account number follows commonly recognized construction for fake accounts | | |
| DAR108 | Routing number is invalid | | |
| DCR103 | Consumer name follows commonly recognized construction for fake accounts | | |
| DCR105 | Email address domain is invalid | | |
| DCR106 | Account number has been scrubbed | | |
| DMR001 | Invalid merchant | | |
| DMR002 | Invalid billing profile | | |
| DMR004 | Invalid consumer code | | |
| DMR005 | Invalid transaction request due to missing required field(s) | | |
| DMR006 | Invalid payment type (not supported for this merchant) | | |
| DMR007 | Invalid origination code | | |
| DMR106 | Invalid dollar amount | | |
| DMR109 | Invalid merchant account ID; must use an originator ID (child SUBID) | | |
| DMR201 | Exposure limit was exceeded: total amount per transaction | | |
| DMR202 | Exposure limit was exceeded: total amount per day | | |
| DMR203 | Exposure limit was exceeded: total count per day | | |
| DMR204 | Exposure limit was exceeded: total amount per month | | |
| DMR205 | Exposure limit was exceeded: total count per month | | |
| DOR001 | Cannot update order: an upgrade has already been processed | | |
| DOR002 | Cannot update order: a recur has already been processed | | |
| DOR003 | Cannot update order: a return has already been processed | | |
| DOR004 | Cannot update order: this order does not exist | | |
| DOR005 | Cannot update order: this order is inactive | | |
| DOR006 | Cannot update order: this order does not match this merchant | | |
| DTE200 | Account number was submitted to a third-party verification database and failed | | |
| DTE201 | Account number was submitted to a third-party verification database and encountered an error | | |
| ESD001 | Failed to insert record into database: generic error | | |

Postback Data

For the **first-time user flow**, we provide the details of each successfully processed transaction in a POST that is separately delivered to a postback URL (aka callback URL) scripted to receive these transaction processing results.

The "postback URL" is configured in our system by a member of the Actum Merchant Support team. See Table 2 for the list of "postback" variables.

Example Postback Data

| TABLE 2: POSTB | TABLE 2: POSTBACK VARIABLES | | | |
|----------------|-------------------------------------|--|--|--|
| KEY NAME | VALUE EXAMPLE | DESCRIPTION | | |
| action | add | A status variable, where add means the transaction was successfully processed. Authentecheck TM merchants do not receive any variable action other than add. The postback URL / dynamic_saleurl should provide a response of *success*. Note: transactions that failed to process do not result in a POST being delivered. | | |
| result | 1 | Another status variable that indicates the payment was successful. 1 indicates the transaction was successful. | | |
| consumer_code | 7nzmKKlmjfCCNX TolqX8zvRBW73vorH | The unique identifier for the consumer. Store this variable to initiate the Authent e check TM user interface module for subsequent purchases. | | |
| orderinfo | User9981S0004 | The internal unique identifier or merchantdata value, provided by the merchant in the URL string for initiating the Authentecheck™ UI module. Use this value to match the POST to the end-user, the session, the payment, or any combination thereof. | | |
| siteid | TEST001 | The sub_id of the merchant initiating the Authentecheck™ UI Module. | | |
| orderid | 19527159 | The unique identifier that is assigned to the transaction (and subsequent recurring transactions if the billing cycle is NOT set to One-Time or ps1_cycle > 0). This same unique identifier is provided in the "redirect URL" string, so that you can relate the live user's session with the "postback" data. | | |
| historyid | 84955739 | For recurring transactions, each transaction in the series of payments is assigned a unique identifier or historyid, while the same orderid identifies all payments in the series. | | |
| amount | 995 | The transaction amount is in cents, instead of dollars, and does not include decimals or commas. Divide this value by 100 before comparing it against the transaction amount dollar value provided in ps1_init. | | |
| custname | Bob Yakuza | The first and last name of the user that was provided by the merchant in the URL string for initiating the Authentecheck™ UI module. | | |

| acctname | Robert A Yakuza | The account holder's name that was provided by the user's financial institution. This value will be used to identify the Receiver in the ACH Entry. |
|----------|-----------------|---|
| billdata | {} | Payment details in JSON format. See Table 2.1. |
| authdata | {} | Additional data provided by the end-user's financial institution, in JSON. See Table 2.2. |

| TABLE 2.1: POSTBACK JSON VARIABLES – BILLDATA | | | |
|---|------------------|--|--|
| KEY NAME | VALUE EXAMPLE | DESCRIPTION | |
| init | 9.95 | The transaction amount or ps1_init provided by the merchant in the UI module URL string | |
| cycle | 2 | Value provided by the merchant for ps1_cycle | |
| recur | 29.95 | Value provided by the merchant for ps1_recur | |
| days | 7 | Value provided by the merchant for ps1_days | |
| maxnb | 60 | Value provided by the merchant for ps1_maxnb | |

| TABLE 2.2: POSTBACK JSON VARIABLES – AUTHDATA | | | | |
|---|--------------|--|--|--|
| JSON PATH | DATA TYPE | VALUES | | |
| \$.holder.name | Object (128) | N/A | | |
| \$.holder.name.first | String (16) | | | |
| \$.holder.name.fullName | String (128) | | | |
| \$.holder.name.last | String (32) | | | |
| \$.holder.name.middle | String (16) | | | |
| \$.holder.ownership | String (16) | JOINT_OWNER, CUSTODIAN, PRIMARY, BUSINESS, (NULL) | | |
| \$.bank_name | String (64) | | | |
| \$.acct_number | String (128) | Masked account number | | |
| \$.display_acct | String (128) | Last 4 digits of the actual account number will display in the event where the acct_number is masked/tokenized | | |
| \$.routing_number | String (9) | Masked ABA number | | |
| \$.currentBalance | Object (64) | N/A | | |
| \$.currentBalance.currency | String (4) | USD | | |
| \$.currentBalance.amount | Number (16) | | | |
| \$.availableBalance | Object (64) | N/A | | |
| \$.availableBalance.currency | String (4) | USD | | |
| \$.availableBalance.amount | Number (16) | | | |

The POST data contains the transaction's **orderid** and **orderinfo** (or whatever unique identifier you provided for **merchantdata** in the Authent**e**checkTM user interface module URL string). These same unique identifiers are provided in the "redirect URL", so that you can relate the live user's session with the "postback" data. Please note there may appear other fields with no data attached that are applicable to non-Authentecheck or other legacy merchants.

Redirect URLs

Once the end-user successfully logs into their financial institution's site, and Actum can pull the necessary data to create an ACH Entry, the user will be taken to a results page within the page where they will see a variation of one of two messages based on the merchant/redirect settings:

- 1. A debit transaction for **\$XX.XX** to **Your Company Name** has been approved and will be withdrawn from your account. Your order number is **orderid**. Please save this number for your records.
- 2. Your order has been declined. You will not be charged.

If you would like to automatically redirect the user from the results page to a different page, depending on whether the transaction was accepted or declined, please provide the "redirect URLs" to a member of the Actum Support Team to configure in our system for you.

Alternatively, you may pass in your redirects through the URL string using the following parameters.

- redirect_accept
- redirect decline

Note that the "redirect URL" is appended with the transaction's **order_id** and **merordernumber** in order to relate the end of the live user's session with the POSTBACK data.

The "redirect URL" for [b] declined orders should send the user backwards in the payment flow, e.g., the page immediately preceding the AuthentecheckTM user interface module. This page is often where the user selects their preferred payment method. The "redirect URL" for [a] successful orders should send the user forward in the payment flow. However, we recommend that you add a back- end payment verification step with the POSTBACK data before completing the payment flow.

If the user encounters a connection error or sat idle for too long on the AuthentecheckTM module, you can use a separate "TIMEOUT redirect URL" to redirect the user back to the first step of the purchase flow or to any page you feel is appropriate. This URL will also need to be supplied to the Actum Support Team for configuration.

The parameters listed below are the possible values that can be returned based on how your redirect URL is configured.

- parent id
- sub id
- custname
- custaddress1
- custcity
- custstate
- custzip
- custemail

- merordernumber
- sitename
- siteurl

In addition to the above, the values listed below can be returned based on the transaction result.

Accepted:

- consumer_code
- order id
- history_id
- cleardate

Declined:

- consumer code
- order id
- decline reason

Webhooks

For merchants who prefer notifications via webhooks, please let your Actum Merchant Support representative know. Actum would need to set the webhook enabled URL internally.

Origination Webhook

For Originations, a webhook events record will be inserted when we upload a bank file to the bank. The POST will be sent to the merchant no later than 3 minutes after the bank file is uploaded. The POSTDATA will be sent in a JSON data block that matches the following format:

```
{"originations": [ {"trans_id":107351594, "clear_date":"11/09/2023"}, {"trans_id":107352028, "clear_date":"11/09/2023"}, {"trans_id":107352151, "clear_date":"11/09/2023"}, {"trans_id":107366574, "clear_date":"11/09/2023"}, {"trans_id":107351957, "clear_date":"11/09/2023"}, {"trans_id":107366667, "clear_date":"11/09/2023"}, {"trans_id":107351824, "clear_date":"11/09/2023"}, {"trans_id":107366891, "clear_date":"11/09/2023"}, {"trans_id":107366751, "clear_date":"11/09/2023"}, {"trans_id":107366751, "clear_date":"11/09/2023"}] }
```

If the Merchant Order Number is present in the request, the POSTDATA will appear in this format:

```
{ "originations": [ {"trans_id":111152933, "clear_date":"03/04/2024", "orderinfo":"j4irfj439udfjdf34"} ] }
```

trans id = History Key Id of the originated debit or credit transaction

clear_date = the date it should be clear of any returns, which is 2 business days after the effective entry date of the transaction

orderinfo = Merchant Order Number

Please note there will be no linefeed characters. It will be a single line of data.

If there are 10 transactions in the origination file, there will be 10

'{"trans_id":NNNNNNN,clear_date":"MM/DD/YYYY"}' items in the list. If there are 200 transactions in the file, there will be 200 such items in the list. Also, one postback will be sent per origination file.

Returns Webhook

For Returns, we will insert a webhook events record for each individual return received. The JSON data block will match the following format, minus linefeed characters.

{"trans_id":102590162,"order_id":926125437,"return_desc":"R29 - Corporate Customer Advises Not Authorized ","orderinfo":"lhsdjre8300d"}

{"trans_id":110856457,"order_id":28095444,"noc_desc":"C03 - Incorrect Routing Number and Incorrect DFI Account Number","orderinfo":"","account":"00000005536192883","routing":"054000030"}

trans_id = History Key Id of the originated debit or credit transaction being returned

order_id = Order Number

return_desc = Return Code and Description

orderinfo = Merchant Order Number

Post-Processing Tools

Transaction Status API Call

Endpoint: https://join.actumprocessing.com/cgi-bin/dbs/man_trans.cgi

Request Method: POST

Content Type: application/x-www-form-urlencoded or multipart/form-data

| FIELD NAME | REQUIRED | ТҮРЕ | DESCRIPTION |
|-----------------|------------------------------------|-------------------|--|
| username | required | VARCHAR2(16 BYTE) | Merchant's Actum portal username |
| password | required | VARCHAR2(14 BYTE) | Merchant's Actum portal password |
| action_code | required | VARCHAR2(1 BYTE) | action_code= A |
| prev_history_id | if order_id not provided | NUMBER | history_id of the transaction you want to collect status of |
| type | optional | VARCHAR2(8 BYTE) | Basic or extended data returned. ("basic" "extended") If neither are provided then default=basic). |
| order_id | if prev_history_id not provided | NUMBER | order_id of the transaction you want to collect the status of |

The response may contain the following:

- curr bill status:
 - Debit CheckAuth:012345678
 - Credit CheckAuth:012345678
 - Returned Return Reason (RCode)
 - Declined Merchant Request; Revoked by ACTUMUSER

- origination status:
 - Originated
 - The transaction has been written to a bank file
 - Pending
 - The transaction has **not** been written to a bank file
- refund status
- join_date
- amount
- curr_status:
 - Debit
 - Credit
 - Settled
 - Refunded
 - Returned
 - Declined
 - Stopped (Merchant revoked)
- details: definition of R (return) code; authcode for debit / credit transaction
 - Account Closed (Return)
 - CheckAuth:102953203 (Debit & Credit)
 - Merchant Request; Revoked by ACTUMUSER
- return code: R01, R02, R03, etc...
- settlement date (only for type=extended)
- recurstatus (only for type=extended)
- billing cycle (only for type=extended)
- last billing date (only for type=extended)
- next billing date (only for type=extended)
- error

Example Responses

Debit Origination:

If *origination_status=Originated*, the transaction has already been written to a bank file and it is too late to modify or revoke.

curr_bill_status=Debit - CheckAuth:103054466
origination_status=Originated
join_date=04/25/2023
amount=610.53
billing_cycle=One-Time/None
last_billing_date=04/25/2023
max_num_billings=1
curr_status=Debit
details=CheckAuth:103054466

Credit Origination:

curr_bill_status=Credit - CheckAuth:102927238
origination_status=Originated
join_date=04/18/2023
amount=68.85
billing_cycle=One-Time/None
last_billing_date=04/18/2023
max_num_billings=1
curr_status=Credit
details=CheckAuth:102927238

Return:

curr_bill_status=Returned - No Account/Unable to Locate Account (R03) origination_status=Pending recurstatus=Inactive join_date=12/01/2021 amount=69.95 billing_cycle=Quarterly last_billing_date=12/01/2021 max_num_billings=-1 curr_status=Returned details=No Account/Unable to Locate Account return_code=R03

Settlement:

curr_bill_status=Settled - CheckAuth:012345678
origination_status=Pending
settlement_date=12/10/2021 recurstatus=Inactive
join_date=12/01/2021
amount=69.95
billing_cycle=Quarterly
last_billing_date=12/09/2021
max_num_billings=-1
curr_status=Settled
details=CheckAuth:012345678

Declined:

curr_bill_status=Declined - Invalid ABA Number origination_status=Pending recurstatus=Inactive join_date=10/18/22022 amount=39.95 billing_cycle=Monthly last billing_date=11/19/2022

max_num_billings=-1 curr_status=Declined details=Invalid ABA Number

Declined by Merchant Request (Revoked):

curr_bill_status=Declined - Merchant Request; Revoked by ACTUMUSER origination_status=Stopped join_date=04/01/2023 amount=1.50 billing_cycle=One-Time/None last_billing_date=04/01/2023 max_num_billings=1 curr_status=Declined details=Merchant Request; Revoked by ACTUMUSER

Notice of Change (NOC):

curr_bill_status=Debit - Incorrect Routing Number: 012345678 origination_status=Pending join_date=04/01/2022 amount=0.00 billing_cycle=One-Time/None last_billing_date=04/07/2022 max_num_billings=1 curr_status=PreAuth details=Incorrect Routing Number:102945278

Revoke Request API Call

Endpoint: https://join.actumprocessing.com/cgi-bin/dbs/man trans.cgi

Request Method: POST

Content Type: application/x-www-form-urlencoded or multipart/form-data

| FIELD NAME | REQUIRED | ТҮРЕ | DESCRIPTION |
|-----------------|---------------------------------|-------------------|--|
| username | required | VARCHAR2(16 BYTE) | Merchant's Actum portal username |
| password | required | VARCHAR2(14 BYTE) | Merchant's Actum portal password |
| syspass | required | VARCHAR2(16 BYTE) | Merchant's system password assigned by Actum |
| action_code | required | | action_code=K |
| prev_history_id | lif order_id not provided | NUMBER | history_id of the transaction you want to revoke |
| order_id | if prev_history_id not provided | NUMBER | order_id of the transaction you want to revoke |

The response may contain the following:

- status=success
- status=Error (error=Order Number Not Found, Transaction Originated to Bank)

Processing Cutoff Times

All times are in CST

| Window | Merchant Cutoff | Settlement Time** |
|----------------------|-----------------|----------------------------|
| Same Day 1 | 7:00am | 12:00pm |
| Same Day 2 | 11:00am | 4:00pm |
| Same Day 3 | 2:00pm | 5:00pm |
| Regular Daily | 5:00pm | 7:30am (next banking day)* |
| Late Night | 9:00pm | 7:30am (next banking day)* |
| Sunday | 7:00pm | 7:30am (next banking day)* |
| Holidays (if Monday) | 7:00pm | 7:30am (next banking day)* |
| Canadian EFT | 9:00am | 7:30am (next banking day)* |

^{*}Or the opening of the Bank, whichever is later.

^{**}Settlement indicates the time the Receiver should see the debit/credit hit their account.